

DPI 705E Series

Druck Handheld Pressure Indicators



Safe Area Pressure Indicator



Hazardous Area Pressure Indicator

The Druck DPI 705E Series of handheld pressure and optional temperature indicators combine tough and rugged design with accurate and reliable measurements.

Compact and robust, the DPI 705E Series is designed for single handed operation and provides many essential features required for routine maintenance and system troubleshooting.

Features

- 41 pressure ranges from ±25 mbar to 1,400 bar (±10 inH20 to 20,000 psi / 2.5 kPa to 140 MPa)
- Total 1 year uncertainty down to 0.05% full scale (FS) over temperature range of -10°C to +50°C
- Integral calibration record with calibration due count-down display
- Rugged, handheld design with backlit high-contrast display
- Leak test, tare, maximum/minimum and filter functions
- Hazardous Area (Intrinsically safe) version available
- Optional remote plug and play pressure (PM700E) and Resistance Temperature Detector (RTD-PROBE) sensors
- Compatible with our pneumatic and hydraulic hand pumps

DPI 705E Improves Test Efficiency

- Power on and use. No warm up time required.
- 20 pressure measurement units (See below)
- 1, 3 or 5 minute leak test
- Impact resistant, sealed to IP54
- Large digit high-contrast LCD with backlight
- Optional carrying case with belt loop
- Optional magnetic/loop hanging strap
- Long battery life
- Integral desk stand and hanger
- 2 Levels of accuracy

Special Features

Pressure Units

mbar, bar, Pa, kPa, hPa, MPa, psi , lb/ft², kgf/cm², kgf/m², mmHg(0°C), mHg(0°C), inHg 0, mmH₂O, cmH₂O, mH₂O, inH₂O (4°C, 20°C), ftH₂O (4°C, 20°C)

Calibration Certificates

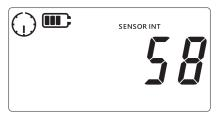
- Supplied as standard in bar, psi and kPa
- Optional UKAS accredited calibration available

Leak Test

Used to determine if there is a leak in the system by recording the pressure change over a fixed time.

Leak test can also be used with the RTD sensor to record a temperature change over time.

User defined 1, 3 or 5 minute leak test with live countdown timer.



Maximum/Minimum

Captures both maximum and minimum readings in peak-hold mode.

Ⅲ ; ▲	SENSOR INT
mbar	
	SENSOR INT
▼	15
mbar	

Zero

Zero pressure correction (gauge/differential sensors)

Tare

0 to 100% FS temporary zero offset capability by subtracting the current reading from subsequent measurements.

Filter

Enables a filtered pressure reading by showing a rolling average of the last 10 measurements. Providing a more stable reading in a noisy measurement.

Alarm

User adjustable high and low pressure alarms with visual (Bell Icon, Pressure Reading and Backlight flash) and audible warning for 60 seconds.

Calibration

Used in conjunction with the optional pneumatic or hydraulic hand pumps, the DPI 705E Series provides a simple, low-cost calibration solution.



Battery

- 4 x AA Alkaline/NiCd/NiMH cells
- Ultra power efficient design, can be used for 8 Hours per day, 6 days per week for up to a year using a single set of batteries.

Display

16mm digital height LCD with ±99999 readout

Hazardous Area Approvals

- ATEX, IECEX, CSA, CCOE, XPL, KCs, NEPSI, ECASEX (Ordering code 'H1')
- INMETRO (Ordering code 'H2')
- IS Class I, Groups A, B, C & D, T4 Ex ia; Class I, Zone 0, AEx/Ex ia IIC T4 Ga (-10°C ≤ Ta ≤ +50°C) to CSA Std.
 157-92, UL 913 (7th Ed.), CAN/CSA-C22.2 No. 60079-0:2018, CAN/CSA-C22.2 No. 60079-11:2012, ANSI/UL
 60079-0:2018 and ANSI/UL 60079-11:2012.
- Ex ia IIC T4 Ga (-10°C ≤ Ta ≤ +50°C) to ATEX IEC 60079-0:2017 and EN 60079-11:2011

Pressure Ranges

DPI 705E Internal Pressure Sensors

The DPI705E includes an internal Absolute, Gauge or Differential sensor.

Available ranges as per table:

Internal Pressure Sensor Availability					
Drooplyro Doppoo			5.11	Accure	асу
Pressure Range	Abs	Gauge	Differential	Standard	High
750-1150 mbar / 11-17 psi / 75-115 kPa (Barometric)	~	-	-	\checkmark	~
25 mbar / 10 inH2O / 2.5 kPa	-	~	✓	✓	-
70 mbar / 1 psi / 7 kPa	-	~	\checkmark	~	-
200 mbar / 3 psi / 20 kPa	-	~	√	✓	-
350 mbar / 5 psi / 35 kPa	~	~	1	1	~
700 mbar / 10 psi / 70 kPa	~	~	√	√	~
1 bar / 15 psi / 100 kPa	~	~	1	√	~
2 bar / 30 psi / 200 kPa	~	~	√	✓	~
3.5 bar / 50 psi / 350 kPa	~	~	-	√	~
7 bar / 100 psi / 700 kPa	~	~	-	✓	~
10 bar / 150 psi / 1000 kPa	~	~	-	✓	~
20 bar / 300 psi / 2 MPa	~	~	-	✓	~
35 bar / 500 psi / 3.5 MPa	~	~	-	✓	~
70 bar / 1000 psi / 7 MPa	~	~	-	✓	~
100 bar / 1500 psi / 10 MPa	~	~	-	✓	~
135 bar / 2000 psi / 13.5 MPa	~	~	-	√	~
200 bar / 3000 psi / 20 MPa	~	~	-	√	~
350 bar / 5000 psi / 35 MPa	~	-	-	√	~
700 bar / 10000 psi / 70MPa	~	-	-	✓	~

Internal Differential Sensors:

- Max line pressure on either port: 2 bar / 30 psi / 200 kPa absolute
- Max differential pressure between ports ±2bar / ±30 psi / ±200 kPa

PM 700E External Remote Pressure Sensors

Any number of remote sensors can be individually used with a single DPI705E as all sensors hold their own calibration data and are supplied with a 2.9m (9.5 feet) cable.

Available ranges as per table:

Dressure Deper	460	00000	Differential	Accuro	су
Pressure Range	Abs	Gauge	Differential	Standard	High
750-1150 mbar / 11-17 psi / 75-115 kPa (Barometric)	~	-	-	\checkmark	~
25 mbar / 10 inH2O / 2.5 kPa	-	~	~	✓	-
70 mbar / 1 psi / 7 kPa	-	~	~	~	-
200 mbar / 3 psi / 20 kPa	-	\checkmark	\checkmark	\checkmark	-
350 mbar / 5 psi / 35 kPa	√	√	✓	~	~
700 mbar / 10 psi / 70 kPa	~	√	√	~	~
1 bar / 15 psi / 100 kPa	~	~	√	~	~
2 bar / 30 psi / 200 kPa	~	~	√	✓	~
3.5 bar / 50 psi / 350 kPa	~	✓	-	√	~
7 bar / 100 psi / 700 kPa	~	✓	-	✓	~
10 bar / 150 psi / 1000 kPa	~	√	-	✓	~
20 bar / 300 psi / 2 MPa	~	✓	-	✓	~
35 bar / 500 psi / 3.5 MPa	~	✓	-	✓	√
70 bar / 1000 psi / 7 MPa	√	√	-	~	~
100 bar / 1500 psi / 10 MPa	~	✓	-	✓	√
135 bar / 2000 psi / 13.5 MPa	~	√	-	✓	√
200 bar / 3000 psi / 20 MPa	~	√	-	~	~
350 bar / 5000 psi / 35 MPa	~	-	-	✓	~
700 bar / 10000 psi / 70 MPa	~	-	-	~	~
1000 bar/ 15000 psi/ 100 MPa	~	-	-	~	~
1400 bar/20000 psi/140 MPa	~	-	-	√	~

Remote Differential Sensors:

- Max line pressure on either port: 7 bar / 100 psi / 700 kPa absolute
- Max differential pressure between ports ±7 bar / ±100 psi / ±700 kPa

Negative calibration Option (OP1) (Gauge and Differential Sensors)

FS Pressure Range	Standard and High Accuracy sensors
25 mbar to 1 bar / 10 inH2O to 15 psi / 100 kPa to 2.5 kPa	Available down to negative Full Scale by default
1 bar to 20 bar / 15 psi to 300 psi / 20 kPa to 2 MPa	Available down to -1 bar g as option OP1
35 bar to 200 bar / 500 psi to 3000 psi / 3.5 MPa to 20 MPa	Not available – calibrated down to 0 bar g



PM700E (Gauge, Absolute)



PM700E (Differential)

Accuracy Levels

1-Standard±0.1% FS NLH&R over temperature, including non-linearity, hysteresis and repeatability.2-High±0.05% FS NLH&R over temperature, including non-linearity, hysteresis and repeatability.

Accuracy Specification

Gauge/Differential Sensors	Standard Accuracy		High Accu	High Accuracy	
	NLH&R	Total Uncertainty	NLH&R	Total uncertainty	
Pressure Range	-10 to 50°C (14 to 122°F)				
-	(% FS)	(% FS)	(% FS)	(% FS)	
25 mbar	0.3	0.348	N/A	N/A	
70 mbar	0.1	0.121	N/A	N/A	
200 mbar	0.08	0.1	N/A	N/A	
350 mbar to 1 bar	0.08	0.1	0.04	0.05	
2 bar to 200 bar	0.08	0.1	0.04	0.05	


Absolute Sensors	Standard	Standard Accuracy		High Accuracy	
	NLH&R	Total Uncertainty	NLH&R	Total Uncertainty	
Pressure Range		-10 to 50°C (14 to 122°F)			
	(% FS)	(% FS)	(% FS)	(% FS)	
750 - 1150 mbar (Barometric)	N/A	N/A	N/A	N/A	
350 mbar and 700mbar	0.08	0.1	N/A	N/A	
1 bar	0.08	0.1	0.04	0.075	
2 bar to 1400 bar	0.08	0.1	0.04	0.075	

Notes:

1) NLH&R Non-linearity, hysteresis and repeatability.

2) Total uncertainty includes I year drift and calibration uncertainty. For 350mbar to 3.5bar absolute typical values are stated. For maximum values add 0.045%FS for standard accuracy, 0.055%FS for high accuracy

Plug and Play Remote Sensor Range



Media Compatibility

Sensors up to and including 3.5bar (including differential) are exposed, 7-1400bar are diaphragm isolated.

Pressure FS	Media Compatibility
0 to 3.5 bar	Non-condensing dry gases compatible with 316L Stainless Steel, Pyrex, Silicon, Gold, Aluminium, Glass, Silicon Dioxide and RTV Adhesive.
Differential sensor reference port	Non-condensing dry gases compatible with 316L and 304 Stainless Steel, Pyrex, Silicon, Glass, Silicon Dioxide and RTV Adhesive.
7 to 200 bar	316L Stainless Steel and Hastelloy C276
350 to 1400 bar	Inconel 625 and 17-4PH Stainless Steel

Note: Only fluids that are compatible as per above table should be used, to ensure the integrity of the pressure sensor.

DPI705E General Specifications				
Working Pressure	110% FS (alarm active beyond this range)			
Sealing	IP54			
Operating temperature	-10 to 50°C (14 to 122°F)			
Storage temperature	-20 to 70°C (-4 to 158°F)			
Humidity	0 to 90% RH non condensing			
Shock and vibration	MIL-PRF-28800F for Class II equipment. 1 m Drop Tested @ -20°C (-4°F)			
EMC	BS EN 61326-1			
Electrical safety	BS EN 61010-1 UL 61010-1			
Pressure safety	Pressure equipment directive class SEP. UL61010 Safe to 2xFS			
Approval	CE marked, RCM			
Size and weight	L 200 mm, W 95 mm, D 43 mm 563 g maximum			
RoHS	Compliant			
Resolution	5 digits			

Pressure Fittings

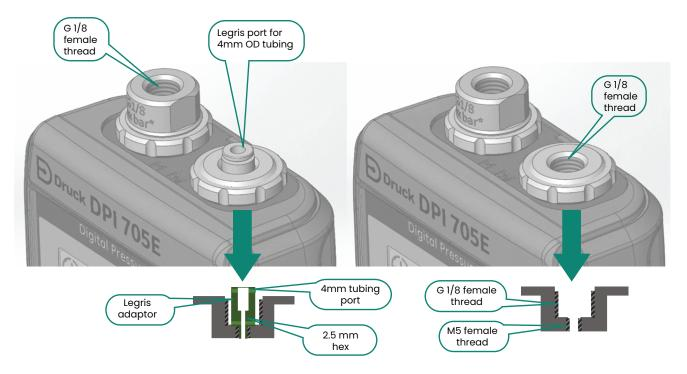
Internal and remote sensors are fitted with pressure connectors as detailed below:

- PI GI/8 Female direct sensor connection of instrument, welded non-removable (for ranges 200 bar and below) with optional adaptor:
 - P2 G1/4 Female adaptor that goes into the instruments G1/8 female
 - P3 1/8 NPT Female adaptor that goes into the instruments G1/8 female
 - P4 1/4 NPT Female adaptor that goes into the instruments G1/8 female
 - P5 Quick-Fit adaptor comes with G1/8 and 1/8 NPT adaptors
- **P6** 9/16 x 18 UNF Male direct sensor connection of instrument, welded non-removable (mandatory for ranges greater than/equal to 350 bar)

Differential reference port: Legris 4 mm tubing adaptor.

Adaptors

The Legris adaptor fitted to the reference port can be removed using a 2.5mm hex key leaving a G1/8 female thread and an M5 female thread.



Optional remote RTD temperature Interface/Probe

Enabling users to perform plug and play temperature measurement capability, displaying units as resistance or temperature.

The Interface only option P/N RTD-INTERFACE-485 for DPI705E Safe Area or P/N RTD-INTERFACE-IS for DPI705EIS Hazardous Area certification allows users to use their own PT100 RTD probe. RTD-INTERFACE is supplied with a field-rewireable M12 connector to allow users to connect their own wire-ended RTD's.

The probe option P/N RTD-PROBE-485 for DPI705E Safe Area or P/N RTD-PROBE-IS for DPI705EIS Hazardous Area comes with the interface and a 15 cm (6'') class A PT100 probe. All RTD-PROBE-xxx and RTD-INTERFACExxx come with a 2.9m cable.

For further options please see Accessories section.

RTD Accuracy Specification					
NLH&R ±1℃	Total Uncertainty	Additional error			
(2°F) for 24 hrs	10° to 30°C (50°	-10° to 10°C (14°			
(note 1)	to 86°F) for 1	to 50°F) 30° to			

	(note I)	to 86°F) for 1 year (note 2)	to 50°F) 30° to 50°C (86° to 122°F)
0 to 400 Ω	0.012% Rdg + 0.005% FS	0.015% Rdg + 0.006% FS	0.001% FS/°C
Pt 100 - Measured temp range -200 to 0°C		0.017% Rdg + 0.1°C	Excluding PT100 calibration error
Pt 100 - Measured temp range 0 to 850°C		0.0215% Rdg + 0.1°C	Excluding PT100 calibration error

Notes:

1) NLH&R includes stability at ±2°C for 24 hours, at temperatures within 10°C to 30°C.

2) Total uncertainty includes lyear drift



RTD General Specifications				
Measuring temperatures Dimensions	IO-RTD-PRB150	-50°C to 200°C (when used with appropriate extension cable)		
	RTD-INTERFACE (BODY)	-10°C to 50°C		
	RTD-PROBE	-10°C to 50°C when directly plugged in to RTD-INTERFACE		
		-25°C to 75°C when using supplied cable		
	SPECIALIST RTD PROBES (Not supplied by Druck)	The capability of the RTD-INTERFACE (resistance range) with a suitable extension cable and suitable probe is 0 to 400Ω which equates to -250° C to $+650^{\circ}$ C for a PTI00 probe.		
	IO-RTD-PRB150 RTD-PROBE	Probe tip: Ø6.35 x 150mm Probe total: Ø15 x 200mm		
	RTD-INTERFACE	Body: Ø34 x 72mm length		

Ordering Information for DPI705E Handheld Pressure indicator

The DPI 705E and DPI 705E-IS are supplied with a user guide and calibration certificate as standard.

Model Type DPI705E	and DPI 705E-IS are supplied wi Safe Area pressure indicato	0						
DPI705EIS	Hazardous Area pressure ir							
Ac	Accuracy (Now offering two levels of accuracy – see page 3 for availability by pressure range)							
1	Standard	or doodracy		indenity by proceeds range)			
2	High							
	Pressure Range and Refere	Gauge						
	25 mbar / 10 inH2O / 2.5 kPc	a 008G	-	008L	-			
	70 mbar / 1 psi / 7 kPa	01G	-	01L	-			
	200 mbar / 3 psi / 20 kPa	02G	-	02L	-			
	350 mbar / 5 psi / 35 kPa	03G	03A	03L	-			
	700 mbar / 10 psi / 70 kPa	04G	04A	04L	-			
	1 bar / 15 psi / 100 kPa	05G	05A	05L	-			
	750-1150 mbar/11-17 psi/	-	-	-	05B			
	75-115 kPa (Barometric)	070	071	07				
	2 bar / 30 psi / 200 kPa	07G	07A	07L	-			
	3.5 bar / 50 psi / 350 kPa	08G	08A	-	-			
	7 bar / 100 psi / 700 kPa	10G	10A	-	-			
	10 bar / 150 psi / 1000 kPa 20 bar / 300 psi / 2 MPa	11G 13G	11A 13A	-	-			
	35 bar / 500 psi / 3.5 MPa		13A 14A		_			
	70 bar / 1000 psi / 7.5 MPa	14G 16G	14A 16A		_			
	100 bar / 1500 psi / 10 MPa	165G	165A	_	_			
	135 bar / 2000 psi / 13.5 MPc		103A 17A	_	_			
	200 bar / 3000 psi / 20 MPa		18A	_	_			
	350 bar / 5000 psi / 35 MPc		20A	-	_			
	700 bar / 10000 psi / 70 MPc		20A 22A	_	_			
		*						
			g - Refer to page 5					
	P	· / -		•	bar (welded non-removable)			
	P		emale Adaptor	For ranges less than 350				
	P:			For ranges less than 350				
	P			For ranges less than 350				
	P! P(-Fit Adaptor	For ranges less than 350				
		9 /10 X	18 UNF Male	(welded non-removable)	eater than/equal to 350 bar)			
		Laser		als (Mandatory to select	ono)			
		Huzur H0		rea Approval (Default if E				
		HU H1		, CCOE, XPL, KCS, NEPSI, EC				
		H2	INMETRO (Brazil)					
			, , , , , , , , , , , , , , , , , , ,					
			Pressure Units					
				sure units (Default select	ion)			
			UI Pa (Si)	Pressure units only				
			Ontion	s (Mandatory to select or				
			OP0	No option required				
			OPU OP1		gauge ranges 20 bar and			
				below	gaage ranges zo bar ana			
₩	↓ ↓	•	↓ ↓					
DPI705EIS - 1	– 07G – P	2 - H1 -	U0 - OP1	(Example Part N	umber)			

Ordering Information for PM700E External Remote Pressure Sensors

The PM 700E and PM 700E-IS are supplied with a user guide and calibration certificate as standard.

Model Type

PM700E PM700EIS

Safe Area External remote pressure sensor

Hazardous Area External remote pressure sensor

Accuracy (Now offering two levels of accuracy - see page 3 for availability by pressure range)

- 1 Standard
- 2 High

	Pressure Range and Reference	Gauge (G)	Absolu		
	25 mbar / 10 inH2O / 2.5 kPa	008G	-	008L	-
	70 mbar / 1 psi / 7 kPa	01G	-	01L	-
	200 mbar / 3 psi / 20 kPa	02G	-	02L	-
	350 mbar / 5 psi / 35 kPa	03G	03A	03L	-
	700 mbar / 10 psi / 70 kPa	04G	04A	04L	-
	1 bar / 15 psi / 100 kPa	05G	05A	05L	-
	750-1150 mbar / 11-17 psi /	_	_	_	05B
	75-115 kPa (Barometric)				000
	2 bar / 30 psi / 200 kPa	07G	07A	07L	-
	3.5 bar / 50 psi / 350 kPa	08G	08A	-	-
	7 bar / 100 psi / 700 kPa	10G	10A	-	-
	10 bar / 150 psi / 1000 kPa	11G	11A	-	-
	20 bar / 300 psi / 2 MPa	13G	13A	-	-
	35 bar / 500 psi / 3.5 MPa	14G	14A	-	-
	70 bar / 1000 psi / 7 MPa	16G	16A	-	-
	100 bar / 1500 psi / 10 MPa	165G	165A	-	-
	135 bar / 2000 psi / 13.5 MPa	17G	17A	-	-
	200 bar / 3000 psi / 20 MPa	18G	18A	_	_
	350 bar / 5000 psi / 35 MPa	-	20A	_	_
	700 bar / 10000 psi / 70 MPa	_	22A	_	_
	1000 bar/ 15000 psi/ 100 MPa	_	23A	_	_
	1400 bar / 20000 psi / 140 MPa	_	24A	_	
	P1 P2	G1/8 Female G1/4 Female Adaptor		For ranges less than 350 bar (welded non-remove For ranges less than 350 bar	
	P3	1/8 NPT Femal		-	
	P4	1/4 NPT Female Adaptor Quick-Fit Adaptor 9/16 x 18 UNF Male		For ranges less than 350 bar For ranges less than 350 bar Mandatory for ranges greater than/equal to 350 l (welded non-removable)	
	P5				
	P6				
		Hazardous Area Approval (Mandatory to select one) H0 No Hazardous Area Approval (Default if PM700E selected)			
		,	, , , , , , , , , , , , , , , , , , , ,	, CCOE, XPL, KCS, NEPSI, EC	CASEX
		H2 INMET	rro (Brazil))	
		Options (Mandatory to select one)			
		OP0		on required	
		OPI	Negativ and bel	ve calibration for gauge ro ow	anges less than 20 bar
	\downarrow	\downarrow \downarrow			
700E - 1	– 07G – P2 –	H0 - OP0		(Example Part N	lumber)

Options

OP1 - Negative Calibration

Optionally available for Gauge ranges of 20 bar and below. If this option is chosen, then the calibration certificate will include values down to -1 bar g.

UKAS Calibration

We also offer UKAS accredited calibrations, please advise at the time of order placement if required.

Accessories

Please state any accessories required as separate items when placing order.

The DPI 705E Safe and Hazardous area versions are compatible with the following accessories unless otherwise specified.

Part Code	Description			
IO705E-CASE	DPI705 & DPI705E Carry Case			
IO705E-CASE-IS	DPI705 & DPI705E Carry Case (IS)			
IO705E-STRAP	DPI705E Hanging Strap			
PM700E-CABLE	PM700E Remote Sensor Cable 2.9m (Cable from DPI705E to PM700E or RTD-INTERFACE)			
IO-ADAPT-G1/4	Adaptor G1/8 Male to G1/4 Female			
IO-ADAPT-1/4NPT	Adaptor G1/8 Male to 1/4NPT Female			
IO-ADAPT-1/8NPT	Adaptor G1/8 Male to 1/8NPT Female			
IO-ADAPT-QF	G1/8M to Quick-fit Adaptor			
182-190	Adaptor High Pressure 9/16UNF Female to 3/8BSP Male (suitable for Pressure Fitting option P5 up 1000 bar)			
RTD-INTERFACE-485	RTD Interface only - RS485			
RTD-INTERFACE-IS	RTD IS Interface only - RS485			
RTD-PROBE-485	RTD Interface with PT100 probe - RS485 (supplied with 2.9m cable)			
RTD-PROBE-IS	RTD IS Interface with PT100 probe-RS485 (supplied with 2.9m cable)			
IO-RTD-M12CON	Field Wireable M12 connector 4-pin			
IO-RTD-M12EXT	M12M to M12F 2m ext lead (6.5 ft) 4-wire (Cable interface to the PT100 probe)			
IO-RTD-PRB150	RTD Probe 150mm, PT100 steel Class A			
IOHOSE-NP1	20 bar Hose Assembly 1 metre			
IOHOSE-NP2	20 bar Hose Assembly 2 metre			
IO620-HOSE-P1	Pneumatic Hose 1 metre			
IO620-HOSE-P2	Pneumatic Hose 2 metres			
IO620-HOSE-P3	Pneumatic Hose 3 metres			
IO620-HOSE-H1	Hydraulic Hose 1 metre			
IO620-HOSE-H2	Hydraulic Hose 2 metres			
IO620-HOSE-H3	Hydraulic Hose 3 metres			
IO620-HOSE-P1-IS	Pneumatic Hose 1 metre (IS)			
IO620-HOSE-P2-IS	Pneumatic Hose 2 metres (IS)			
IO620-HOSE-P3-IS	Pneumatic Hose 3 metres (IS)			
IO620-HOSE-H1-IS	Hydraulic Hose 1 metre (IS)			
IO620-HOSE-H2-IS	Hydraulic Hose 2 metres (IS)			
IO620-HOSE-H3-IS	Hydraulic Hose 3 metres (IS)			
IO620-BSP	Pressure Adaptor Set - BSP			
IO620-NPT	Pressure Adaptor Set - NPT			

Related Products

Process Calibrators

Druck offer a comprehensive range of portable pressure, temperature and electrical field calibrators. To help you select the right process calibration tools we have categorised our products into three ranges.

Druck's Essential range provides rugged, accurate and easy-to-use test and calibration tools.

Druck's Expert range introduces higher accuracy and increased functionality.

Druck's Elite range provides a modular system offering state-of-the-art multifunction communication and calibration.



Pneumatic and Hydraulic Test Kits: PV210 Low Pressure Pneumatic Hand Pump

Fully portable, easy to use, an ideal tool for low pressure calibration checks on pressure transmitters, pressure switches, indicators, recorders and controllers.



- Generates pressures to 3 bar (45 psi)
- Generates vacuum to 90%

PV211 Pneumatic Hand Pump

Lightweight, high quality combined pressure and vacuum hand pump, designed to provide maximum pneumatic pressures efficiently and effortlessly.

- Pneumatic pressures in excess of 40 bar (600 psi)
- Generates vacuum to 96%

PV212 High Pressure Hydraulic Hand Pump

Lightweight, easy to use, an ideal tool for calibrating pressure transmitters, pressure transducers, pressure switches and pressure gauges.

- Generates pressures up to 1000 bar (15,000 psi)
- Controlled pressure release and adjustment

PV411A Multifunction Hand Pump

High quality field proven pressure and vacuum hand pump. This product replaces four conventional hand pumps.

- Pneumatic pressures to 40 bar (600 psi)
- Hydraulic pressures to 700 bar (10,000 psi)
- Removable hydraulic reservoir which can be disconnected from the pump without draining the fluid
- Excellent low pressure control
- 95% vacuum

Laboratory and Workshop Instruments

Druck's PACE Series offers a comprehensive range of pressure controllers and indicators.

Pressure Transducers and Transmitters

Druck offer a wide range of pressure transducers and transmitters including analog, digital and HART/Smart devices. Please contact BH for further information

Supporting Services

Druck's highly trained staff can support you, no matter where you are in the world. We can provide nationally accredited calibration (both initially and at periodic intervals), extended warranty terms, maintenance and even rental of portable or laboratory instruments. Please contact your local Druck customer care team for more information.





Copyright 2021. Baker Hughes Company. This material contains one or more registered trademark of Baker Hughes Company and its subsidiaries in one or more countries. All third-party product and company names are trademarks of their respective holders.

